bilz

BTC Presetting Units



BTC I STARTER, TABLE VERSION



ADVANTAGES AND BENEFITS

Quick start-up with minimal training and easy operation

High precision spindle SK50 with integreted calibration balls

Quickly measure, preset, and inspect tools (length and diameter)

Easy set up of tool contours

Various measuring programs for easy measurement at the cutting edge of values such as concentricity and axial runout

Fast and simple label printing of measuring results (optional)

One-handed operation for quick and simultaneous positioning of the Z and X axis

OPTIONS

Base Table

Inspection of the cutting edge (12 times zoom on the cutt tor function

Software function for printing thermal labels

Tool management

Compass needle

Pneumatic spindle indexing and brake

Tool location spindle SK50 vacuum

Adapter and utensil tray (only available with base table)

Adapters SK, HSK, Capto, VDI and many more

Label Printer

Designation	Measuring range X	Measuring range Z	End gauge	
BTC I Starter 3235	320 mm	350 mm	0 mm	
BTC I Starter 4242	420 mm	420 mm	100 mm	
BTC I Starter 4260	420 mm	600 mm	100 mm	



ADDITIONAL BENEFITS OVER BTC I STARTER

Quickly measure, preset, and inspect tools (length, diameter, radius, two cutting angles)

20 x zoom on the cutting edge in incident light for quality control

Easily position the camera to measure target values for tools using the compass needle

Power-operated tool clamping (optional)

BASIC EQUIPMENT

Base Table

Cutting edge inspection (20x zoom on the cutting edge in incident light) and projector function

Software function for printing thermal labels

Tool management (tool data)

Compass needle

Fast measuring of standard tools

Pneumatic spindle indexing and brake

Adapter and Utensil Tray

Label Printer

Data output via RS232 interface

OPTIONS

Tool mounting spindle SK50 vacuum

Adapters SK, HSK, Capto, VDI and many more

Universal spindle for power-operated tool clamping


Storage shelf including keyboard and mouse

Designation	Measuring range X	Measuring range Z	End gauge	
BTC II Allrounder 3235	320 mm	350 mm	0 mm	
BTC II Allrounder 4242	420 mm	420 mm	100 mm	
BTC II Allrounder 5742	570 mm	420 mm	0 mm	
BTC II Allrounder 4260	420 mm	600 mm	100 mm	
BTC II Allrounder 5760	570 mm	600 mm	0 mm	

BTC VACUUM TOOL MOUNTING SPINDLE SK50



Integrated Calibrated Balls make separate zero gauges unnecessary



Basic spindle option for the BTC I Starter

The vacuum clamping option is operated via the membrane keyboard,

in the same way as all other power-operated functions of the tool location such as the spindle brake and 4 x 90° locking



High Precision Spindle SK50

The built-in calibration balls make separate zero gauges unnecessary. For different tool shanks there are suitable adapters:



Power-operated tool clamping (BTC II Allrounder upwards)



through the keyboard.

ted clamping of tool holder for high precision.

ACCESSORIES



Label Printer

for printing measuring results. Dymo Label Writer for output of measured values (X and Z value, radius, 2 angles)



Maintenance Unit

for easy preparation of compressed air supplies directly to the tool presetting device



Adapter and Utensil Tray for secure and professional storage



Robust Base Table

for the shop floor to set up directly beside your CNC machine Ergonomic and space-saving



Work Bench for BTC I Presetting Unit 1500 B x 900 T x H 840 mm

with 40 mm solid beech wood surface



SOFTWARE FOR BTC I STARTER IN DETAIL

7" Monitor

Menu Navigation

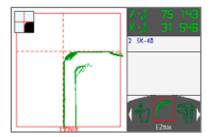
quick and easy menu navigation through pictograms

Additional

short and explanatory texts

Simple Operation ECO-Image Processing via rotary push button






Measuring the Tool Contour

• Software function for determining and measuring the maximum contour of tools



Measuring Programs

- Operator independent measurement with dynamic crosshairs and automatic cutting edge shape recognition.
- Up to two (BTC I Starter) measuring results in Starter: Length, Diameter
- Optional: 3 more measuring results: cutting edge, corner radius, and 2 cutting angles
- Defined nominal input value
- Number of cutting edge shapes: 104



Measuring Programs

- By converting the counter, for example: to absolute dimension, differential dimension and chain dimension; distances such as step length can be measured easily and accurately
- Software function to determine oversized radii, angles, concentricity, and much more*
- Print out measuring results conveniently and quickly on label*



Zero Point Monitoring

- Zero point monitoring for 100% precise measurements after every change of adapter
- If the user forgets to change the adapter zero point, this can lead to false measurements and a machine crash





Navigator/Compass Needle

 Compass Needle – simple positioning of camera for gauging purposes of nominal values on the tool



Data Output via Serial Interface RS232

• The data output is entered via the serial interface RS232 in ASCII-Format



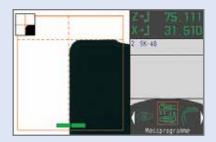
Cutting Edge Inspection*

- The cutting edge is lit up with 12-times magnification for cutting edge inspection and control of wear and eruption of tool
- Brightness setting of 12 long-life Power-LEDs



Measuring Extension for the Radius and Angles*

 Measuring extension to the radius and two measuring angles in addition to the Z- and X-Values



Software Functions for Determining Oversized Radii, Angles, Concentricity, and much more*

- 1 | Concentricity on tool shaft
- 2 | Angle measurement incl. theoretical peak
- 3 | Radius measurement using measuring points
- 4 | Specification measurements
- 5 | Projector mode (crosshairs)











lumer.	Beceichnung	T-Numer
	DOMESTICAL STREET	
0002	MESSERKOPF - 90	
0003	MESSERKOPF - 45	
0003	SPIRALBOHRER	
0005	GEWINDEBOHRER	
0006	REIBALE	
0907	NC-ANSCHRER	5
2008	30-TASTER	
20		Workzeug auswählen


Tool Management*

Tool management for at least 1.000 complete tools including entering the ID number, designation, T-number, and input options for dimensions Z, X, Radius, and two angles with an integrated compass function

BTC II ALLROUNDER EASIER THAN EVER BEFORE



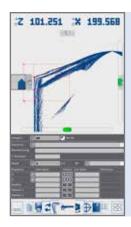
BTC II Allrounder Software makes measuring tools easier than ever before – simply select the right tool from the menu and follow the measurement tasks stored for that specific tool. With BTC II Allrounder Software, you can complete user-independent measurements of standard tools easily and quickly.



SOFTWARE FOR BTC II ALLROUNDER







- By switching the meter, for instance, to absolute measurement, differential measurement, or incremental measurement, distances are measured easily and precisely, down to the µm
- Software function to determine oversized radii, angles, concentricity, and much more
- Quickly and easily print out measurement results on labels
- Software function to determine and measure the maximum contour of the tool



- User-independent measurements with dynamic cross hairs and automatic cutting edge shape recognition
- Up to five measurement results: Length, diameter, radius, and two angles
- Defined target value input
- Number of cutting edge shapes: 113



- Tool cutting edges in incident light with 20x zoom to inspect cutting edges for wear and tool breakage
- Brightness adjustment using 12 long-lasting power LEDs



- Quick and easy measuring
- Graphical menu for selecting tool type
- After selecting the tool type, the tool-specific measurement is completed automatically, and the machine outputs the desired result

SAVINGS

WITH BILZ TOOL PRESETTING UNIT



Increased Productivity Through Higher Machine Uptime

- No adjustments to the machine needed due to precisely measured and preset tools
- Tools measured with the presetting unit optimize machine uptime
- No scrap, the first workpiece is already true to size

Quick Familiarization Through Simple and Intuitive Operation

- Fast measuring, calibration, and testing of tools with different measuring programs
- Simple operation with one-hand control and measuring with dynamic crosshairs
- Zero point monitoring adapter and printing of measuring results

Increased Cutting Quality on the Workpiece

- Non-contact measuring of the tools prevents damage to the cutting edge
- Testing of the cutting edge with cutting inspection and controlling of wear and eruption
- Process safety by preventing chatter

Saving with BILZ Tool Presetting Unit:

10 number of Tool Changes per Machine	X	3 minutes saved Time per Change	X	3 number of Machines
=				

90 minutes	X	200 days	X	65 €
Time Saving		of Work		Hourly Rate
per Day				

=

19.500 € Savings per Year



PRODUCT SELECTION



BTC I Starter	BTC II Allrounder	Ident-No.	Designation	Function	Description
					Max. Tool Length Z = 350 mm
		5113974	BTC I Starter 3235	Presetting Unit	Max. Tool Diameter D = 320 mm Standard Optics Carrier incl. ; Snap Gage d = 0 mm
		5113976	BTC I Starter 4242	Presetting Unit	Max. Tool Length Z = 420 mm Max. Tool Diameter D = 420 mm Standard Optics Carrier incl.; Snap Gage d = 100 mm
		5113977	BTC I Starter 4260	Presetting Unit	Max. Tool Length Z = 600 mm Max. Tool Diameter D = 420 mm Standard Optics Carrier incl; Snap Gage d = 100 mm
		5113978	BTC II Allrounder 3235	Presetting Unit	Max. Tool Length Z = 350 mm Max. Tool Diameter D = 320 mm Standard Optics Carrier incl; Snap Gage d = 0 mm
		5113979	BTC II Allrounder 4242	Presetting Unit	Max. Tool Length Z = 420 mm Max. Tool Diameter D = 420 mm Standard Optics Carrier incl.; Snap Gage d = 100 mm
		5113980	BTC II Allrounder 5742	Presetting Unit	Max. Tool Length Z = 420 mm Max. Tool Diameter D = 570 mm Standard Optics Carrier incl.; Snap Gage d = 0 mm
		5113981	BTC II Allrounder 4260	Presetting Unit	Max. Tool Length Z = 600 mm Max. Tool Diameter D = 420 mm Standard Optics Carrier incl.; Snap Gage d = 100 mm
		5113982	BTC II Allrounder 5760	Presetting Unit	Max. Tool Length Z = 600 mm Max. Tool Diameter D = 570 mm Standard Optics Carrier incl.; Snap Gage d = 0 mm
Operation / F	eatures				
incl.	-		Bilz-Control	Bilz-Control	Operation menu with turn-push knob
incl.	-		TFT-TFT-Colour Monitor	TFT-Colour Monitor	BILZ Device Control "eco", Image processing electronics with software, 7" display
-	incl.		Bilz-Touch	Bilz-Touch	Navigate through menu via touch-screen 13,3" operating system: Windows 7
X	X	5116670	BTC-Keyboard-Mouse	Board	Board including keyboard and mouse
X	incl.	5116669	BTC-Table	Table Maintananaa unit	Table in a stable industrial design Pneumatic maintenance unit
X Tool Holder S	X pindle	5116671	BTC-MAINTAIN	Maintenance unit	Frieumatic maintenance unit
inkl.	incl.	5081142	BTC-Spin-Basic-SK50	Basic Spindle	Tool Holder Spindle SK50 »basic«
X	incl.	5114090	BTC-Spin-pn-Index	Pneumatic spindle function	Spindle brake
X	incl.	5114091	BTC-Spin-Break-Index	Pneumatic spindle function	Spindle indexing 4 x 90°
Х	Х	5114092	BTC-Vac-Clamp	Pneumatic vacuum clamping & spindle function	Spindle brake and Spindle indexing 4 x 90°
X	X	50	BTC-Spin-Red-XXXX	Adapter Reduction	Steep Taper Adapter SK 30 to SK 45 VDI Straight Shank Adapter VDI 16 to VDI 60 Polygon Shaft Adapter PSC 32 to PSC 80 Hollow Shank Taper Adapter HSK 25 to HSK 100
-	Х	5114095	BTC-Spin-power-Basic- SK50	Universal spindle for pow- er operated tool clamping	Universal spindle for poweroperated tool clamping
-	Х	5114096	BTC-Spin-power-Red- SK	Adapter for power opera- ted tool clamping ISO	Adapter for power operated tool clamping ISO
-	X	5114097	BTC-Spin-power-Red- HSK	Adapter for power operated tool clamping HSK	Adapter for power operated tool clamping HSK
Software					
incl.	incl.		BTCStarter	Language Dialog for BTC I Starter	Language Dialog
incl.	incl.		Dynamic Cross Threads	Dynamic Cross Threads	Dynamic Cross Threads for Automatic Measurement
incl.	incl.		Cutting Shape Recog-	Cutting Shape Recog-	Automatic Cutting Shape Recognition
IIICI.			nition	nition	9 , 9
X	incl.	5096809	BTC-Start BTC-Inspection	Quick Measurement Cutting Edge Inspection	Software function for quick measurment Cutting Edge Inspection 12 times magnification of the cutting
X	incl.	5097151	BTC-SF-	Measurement Extension	edge with LED light for the quality control of the tool cutting Software function for 3 measuring extension: cutting egde,
X	incl.	5096812	measurement extension BTC-SF-RunMes	Runout and oversized	flanging radius and 2 cutting edge angle Software function for measuring runout of tool holders and
incl.	incl.		SF Tool Contour	radius/angle SF Tool Contour	oversized radii and angles Software function to determine and measure the tool
incl.	incl.		Zero Point Monitoring	Zero Point Monitoring	Security check for adapter zero point to prevent machine
incl.	incl.		Adapter Zero Point	Adapter Zero Point	crashes Store and manage adapter zero point
X	incl.	5096813	BTC-Toolmanagement	Tool Management	Saving tool data with Identification Number, Designation, T Number, Zero Point, Nominal Values for Z and X, Memory
incl.	incl.		Online Help	Online Help	for 1000 Tools Integrated help texts
				Navigator	Compass needle - easy positioning of the camera for the measurement of the target tool values
Data Output	inal	5006014	RTC Driptor LICD	Printer Label LICE	Output of Thormo labela
incl. 1x	incl.	5096814	BTC-Printer-USB USB	Printer Label USB USB	Output of Thermo labels USB 2.0 interface, data output via USB
incl.	incl.		COM/serial	COM/serial	Data output via RS232 interface
X	X	5081384	BTC-Clean	BTC-Clean	Cleaning agent for the cutting tool
X	X	5106253	BTC-Thermo-labels	Thermo labels	Thermo labels for BTC printer (950 labels per roll)
Operating Ma		E006045	DTC OD Mair Chartain	On austing Marriel	Operating Manual
incl. Packaging	incl.	5096815	BTC-OP-Man-Starter	Operating Manual	Operating Manual
X	X	5096816	BTC-TVP-Starter	Cardboard Packaging HT	Cardboard Packaging HT
Options X	X	5097150	BTC-INB	Commissioning	Cost for 8h/day for three employees at your company (BRD). Travel costs will be charged additionally if multiple
X	-	5081139	BTC-TISCH-BTC I	/Training Base cabinet for BTC I	arrivals are required by the customer 1500 B x 900 T x H 840 mm

SPECIFICATION OF THE TDSc DATA CHIP



Transmission in UHF-Range, ISO 18000-6

- Small frame size
- Compact design
- Low-cost chip with small storage area (EPC 16 byte)
- Identification with globally unique ID-Number (TID 12 Byte)
- Data management in primary database
- max speed 30.000 rpm

Advantages of the small frame size

- New type of mounting: no glue necessary
- Chip is also applicable in small workpieces (for example: tools)
- Clipping onto disk bore within seconds, in accordance with DIN ISO 7388-3



SYSTEM DESIGN TDSc READER DATA CHIP

